

MODA PLAIN SUPPLY BOX TECHNICAL SPECIFICATION

SPECIFICATION

The Moda Supply Box System is designed to meet the needs of plumbing contractors for washing machine, ice maker, lavatory, toilet, dishwasher and SureVent® Air Admittance Valve applications. A universal single box platform provides maximum versatility, installation simplicity and rugged reliability. MODA Supply Box System is the ultimate solution for speed and flexibility.

APPROVALS AND LISTINGS



PRODUCT SELECTOR


| MODA PLAIN SUPPLY BOX | | | | | |
|-----------------------|-----------------------|---|------|--|--|
| \checkmark | Product Number | Description | Pack | | |
| | 37971 | MODA Plain Box, 1 Valve Port, Standard | 12 | | |
| | 37972 | MODA Plain Box, 2 Valve Port, Standard | 12 | | |
| | 37970 | MODA Plain Box, Standard Drain, Standard | 12 | | |
| | 37973 | MODA Plain Box, Drain + Aux Port, Standard | 12 | | |
| | 37974 | MODA Plain Box, Drain + 2 Aux Port, Standard | 12 | | |

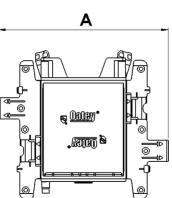
Data is subject to manufacturing tolerances.

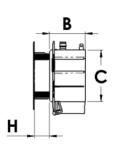
DIMENSIONS

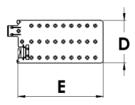
| [A]: | Box Width | 8.00" | [E]: | Bracket Length | 8.00" |
|------|---------------|-------|------|------------------|-------|
| [B]: | Box Depth | 3.38" | [F]: | Faceplate Width | 6.00" |
| [C]: | Box Height | 4.85" | [G]: | Faceplate Height | 6.45" |
| [D]: | Bracket Width | 4.00" | [H]: | Faceplate Depth | 1.25" |

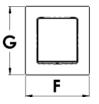
| Job Name Location | _ Item # | |
|----------------------|--------------|--|
| Engineer | _ Contractor | |
| P0 # | _ Tag | |
| Representative | - | |











Access BIM/Revit content through www.oatey.com